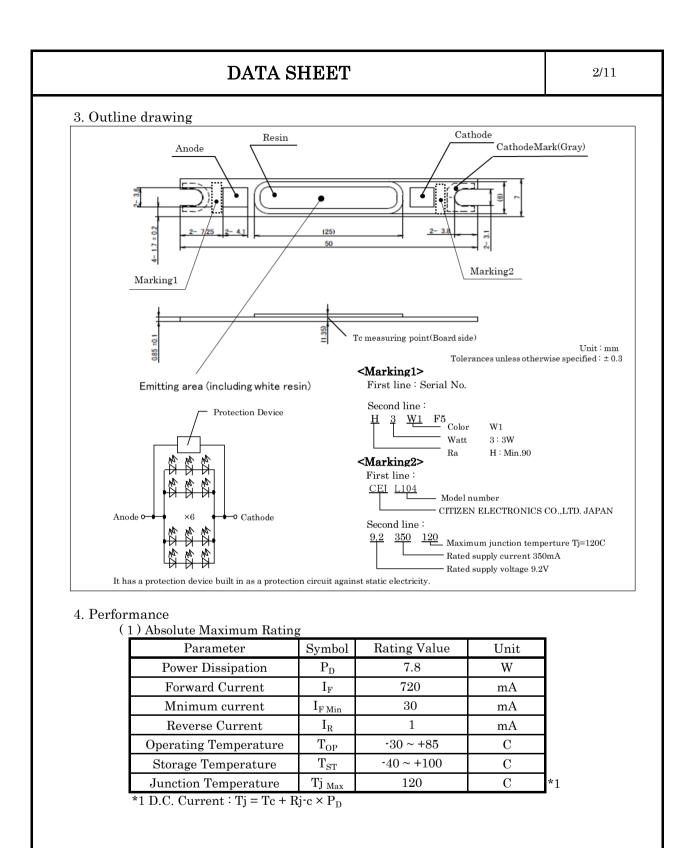
# DATA SHEET CL-L104-HC3W1-F5



○ITILED is a trademark or a registered trademark of CITIZEN ELECTRONICS CO., LTD. JAPAN.

DATA SHEET	1/11
1. Scope of Application This data sheet is applied to the chip type LED lamp , model CL-L104-HC3W	1-F5.
2. Part code	
CL- <u>L104</u> - <u>HC3W1</u> -H	r 5
Series L104 : White power LED for general lighting.	
Special specifications H : General Color Rendering Index Min.90 type.	
Watt class C3 : 3 watt package.	
Lighting color W1 : Compliance with ANSI C78.377-2008, 3-Step MacAdam ellipse, Correlated Color Temperature 4000K.	
	CITILED
Name CL-L1 CITIZEN ELECTRONI	04-HC3W1-F5 CS CO.,LTD. JAPAN



ĺ	Symbol	CITILED
	Name	CL-L104-HC3W1-F5
	CITIZEN	ELECTRONICS CO., LTD. JAPAN

(2) Electro-optical Characteristics (Tc=25 C)						
Parameter	Symbol	Condition	Min.	Тур.	Max.	Unit
Forward Voltage	$V_{\rm F}$	$I_F$ =350mA	8.1	9.2	9.9	V
Luminous Flux	$\Phi_V$	$I_F$ =350mA	220	275	-	lm
General Color Rendering Index	Ra	$I_F$ =350mA	90	-	-	-
Thermal Resistance	Rj-c	Junction-case	-	6.4	-	C/W

Chromaticity coordinates ( Condition :  $I_{\rm F}{=}350 \text{mA}$  ,Tc=25 C )

Color rank	Center		Referen	ice (ANSI (	C78.377)		
	х	У	Cole	or rank	х	У	
	0.3818	0.3797		Center	0.3818	0.3797	(3985K)
W1	Oval parameter			а	0.4006	0.4044	
	а	0.00939	W1	b	0.3736	0.3874	
	b	0.00402		с	0.3670	0.3578	
	θ°	54.00		d	0.3898	0.3716	

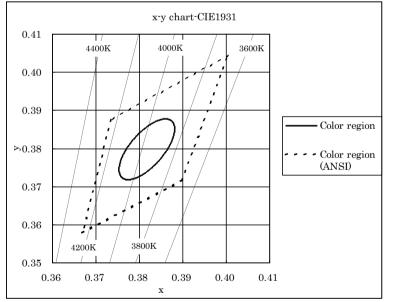
 $\ensuremath{^*\text{Color}}$  region stay within MacAdam "3-step" ellipse from the chromaticity center.

\*The chromaticity center refers to ANSI C78.377:2008.

Please refer to ANSI C78.377 for the chromaticity center.

 $^{\ast}\theta$  is the angle between the major axis of the ellipse and the x-axis,

and a and b are the major and minor semi-axes of an ellipse. (Ref. IEC 60081:1997 AnnexD)

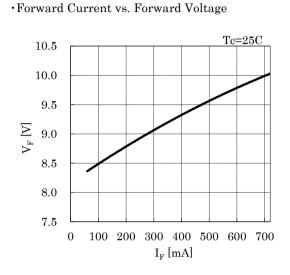


Note: The tolerance of measurement at our tester is  $V_F\pm 3\%$  ,  $\Phi v\pm 10\%$  ,  $Chromaticity(x,y)\pm 0.01.$ 

Symbol	CITILED
Name	CL-L104-HC3W1-F5
CITIZEN	ELECTRONICS CO., LTD. JAPAN

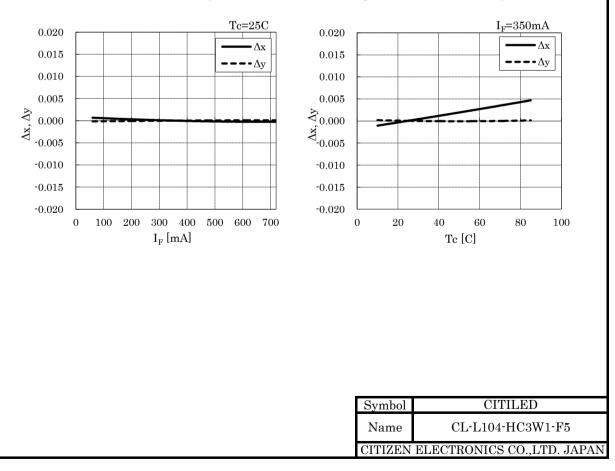
3/11

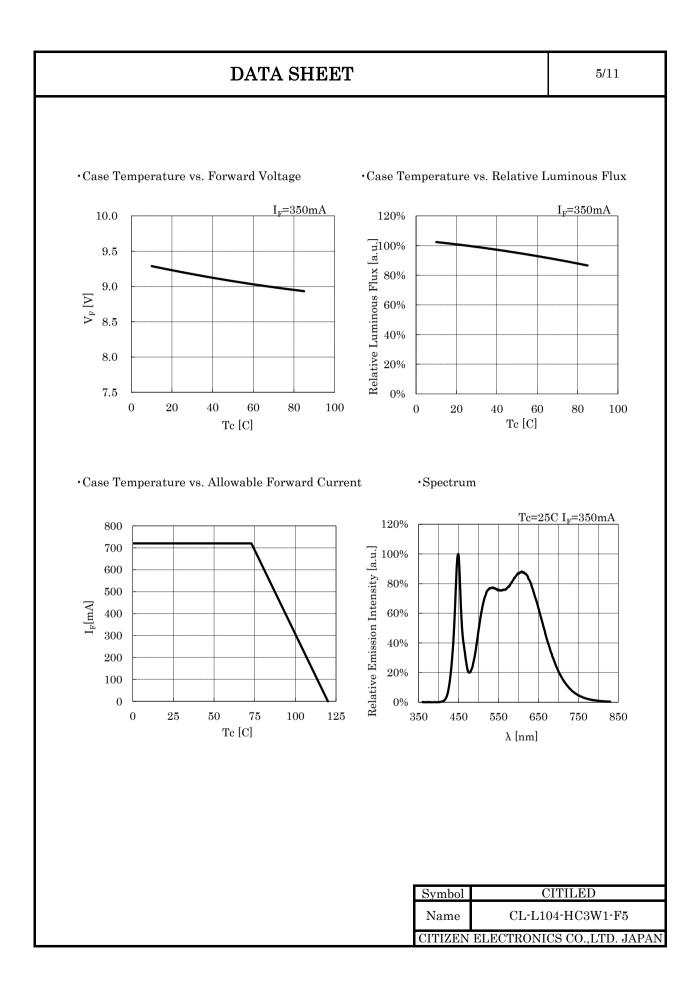
## 5. Characteristics



### Forward Current vs. Chromaticity Coordinate

### •Case Temperature vs. Chromaticity Coordinate





## 6. Reliability

### (1) Details of the tests

Test Item	Test Condition
	Ta=-30 C, $I_F$ =350 mA× 1000 hours(with Al-fin)
Continuous Operation Test	Ta=60 C, I <sub>F</sub> =350 mA× 1000 hours(with Al-fin)
	Ta=85 C, I <sub>F</sub> =350 mA× 1000 hours(with Al-fin)
Low Temperature Storage Test	-40 C × 1000 hours
High Temperature Storage Test	$100 \text{ C} \times 1000 \text{ hours}$
Moisture-proof Test	60 C, 90 %RH for 1000 hours
Thermal Shock Test	-40 C $\times$ 30 minutes – 100 C $\times$ 30 minutes, 100 cycle

## (2) Judgment Criteria of Failure for Reliability Test

(2) Judgment Criteria of Failure for Reliability Test (Ta=25 C)				
Measuring Item	Symbol	Measuring Condition	Judgment Criteria for Failure	
Forward Voltage	$V_{\rm F}$	$I_F$ =350mA	> U × 1.1	
Total Luminous Flux	$\Phi v$	$I_F$ =350mA	$< S \times 0.85$	

U defines the upper limit of the specified characteristics. S defines the initial value.

Note: Measurement shall be taken between 2 hours and 24 hours, and the test pieces should be returned to the normal ambient conditions after the completion of each test.

Symbol	CITILED
Name	CL-L104-HC3W1-F5
CITIZEN	ELECTRONICS CO.,LTD. JAPAN

## DATA SHEET 7/117. Packing Specifications (1) Packing An empty tray is placed on top of a five-tier tray which contain 50 pieces each. The set of six trays is banded together with two rubber bands. (Smallest packing unit: 250 pieces) A label with product name, quantity, lot number is placed on the upper empty tray. Tray (Dimensions: 310 × 210 × 11mm / Materials: Electrically conductive PS) < Packing figure > 310 11 Product 50pcs/tray < Example of indication label > 1. TYPE CL-L104-HC3W1-F5 CUSTOMER 2. P.No. (Cutomer's P/N) e.g. xxx ТҮРЕ CL-L104-HC3W1-F5 ---(1) 3. Lot No. e.g. 132 🔆 001 ---(2) P.NO - First letter: Last digit of the year e.g. 13 : year 2013 xxx LOT No 132%001 ---(3) - Second letter: Production month e.g. 2 : Feb ---(4) Q'ty 250 pcs. Note: October, November and December are designated by X, Y and Z, respectively. PASS CITIZEN ELECTRONICS - Third letter: Control LOT including factory number e.g. 🔆 001 4. Quantity e.g. 250 pieces Symbol CITILED CL-L104-HC3W1-F5 Name CITIZEN ELECTRONICS CO., LTD. JAPAN

### 8. Precautions

(1) 1. Handling with care for this product -Both the light emitting area and white dam over the light emitting area is composed of resin materials. Please avoid the resin area from being pressed, stressed, rubbed, come into contact with sharp metal nail (e.g. edge of reflector part) because the function, performance and reliability of this product are negatively impacted. -Please be aware that this product should not come into contact with any other parts while incorporating in your lighting apparatus or your other products. (2) Countermeasure against static electricity -Handling of this product needs countermeasures against static electricity because this is a semiconductor product. -Please take adequate measures to prevent any static electricity being produced such as the wearing of a wristband or anti-static gloves when handling this product. -Every manufacturing facility in regard to the product (plant, equipment, machine, carrier machine and conveyance unit) should be connected to ground and please avoid the product to be electric-charged. -ESD sensitivity of this product is over 1000V (HBM, based on JEITA ED-4701/304). -After assembling the LEDs into your final product(s), it is recommended to check whether the assembled LEDs are damaged by static electricity (electrical leak phenomenon) or not. -It is easy to find static damaged LED dies by a light-on test with the minimum current value. (3) Caution of product assembly -Regarding this product assembling on the heat sink, it is recommended to use M3 screw. It might be good for screw tightening on the heat sink to do temporary tightening and final tightening. In addition, please don't press with excess stress on the product. -The condition of the product assembling on the heat sink and the control of screw tightening torque needs to be optimized according to the specification of the heat sink. -Roughness, unevenness and burr of surface negatively impact thermal bonding between the product and heat sink and increase heat thermal resistance between them. Confidence of thermally and mechanical coupling between the product and heat sink are confirmed by checking the mounting surface and measuring the case temperature of the product. -In order to reduce the thermal resistance at assembly, it might be good to use TIM (Thermal Interface Material) on whole contact surface of the product. In case of using thermal grease for the TIM, it might be good to apply uniformly on the contact surface of the product. In case of using thermal sheet for the TIM, it might be good to make sure that the product is NOT strained by stress when the screws are tightened for assembly. CITILED Symbol CL-L104-HC3W1-F5 Name CITIZEN ELECTRONICS CO., LTD. JAPAN

## 8. Precautions (continued)

#### (4) Thermal Design

-The thermal design to draw heat away from the LED junction is most critical parameter for an LED illumination system. High operating temperatures at the LED junction adversely affect the performance of LED's light output and lifetime. Therefore the LED junction temperature should not exceed the absolute maximum rating in LED illumination system.

-The LED junction temperature while operation of LED illumination system depends upon thermal resistance of internal LED package (Rj-c), outer thermal resistances of LED package, power loss and ambient temperature. Please take both of the thermal design specifications and ambient temperature conditions into consideration for the setting of driving conditions. -For more information, please refer to application note "Thermal Management".

(5) Driving Current

-A constant current is recommended as an applying driving current to this product.

In the case of constant voltage driving, please connect current-limiting resistor to each products in series and control the driving current to keep under the absolute maximum rating forward current value. -Electrical transient might apply excess voltage, excess current and reverse voltage to the product(s). They also affect negative impact on the product(s) therefore please make sure that no excess voltage,

excess current and reverse voltage is applied to the product(s)

when the LED driver is turn-on and/or turn-off.

-For more information, please refer to application note "Driving".

(6) Lighting at a minimum current value

-In a case where the minimum current(IF min) is applied to the product, some of LED dice in the product might look different in their brightness due to the individual difference of the LED dice, and they are not failed.

(7) Electrical Safety

-This product is designed and produced according to IEC 62031:2008

(IEC 62031:2008 LED modules for general lighting. Safety specification)

-Dielectric voltage withstand test has been conducted on this product to see any failure

after applying voltage between active pads and aluminum section of the product, and to pass at least 500V.

Considering conformity assessment for IEC62031:2008, almost all items of the specification depend upon your final product of LED illumination system.

Therefore, please confirm with your final product for electrical safety of your product.

As well, the products comply with the criteria of IEC62031:2008 as single LED package.

Symbol	CITILED
Name	CL-L104-HC3W1-F5
CITIZEN I	ELECTRONICS CO.,LTD. JAPAN

### 8. Precautions (continued)

(8) Recommended soldering Condition (This product is not adaptable to reflow process.)
For manual soldering Please use lead-free soldering.
Soldering shall be implemented using a soldering bit at a temperature lower than 350C, and shall be finished within 3.5 seconds for one land.

No external force shall be applied to resin part while soldering is implemented.

Next process of soldering should be carried out after the product has return to ambient temperature. -For soldering correction

Regarding soldering correction, above conditions shall be applied.

Contacts number of soldering bit should be within twice for each terminal as a correction.

\* Citizen Electronics cannot guarantee if usage exceeds these recommended conditions. Please use it after sufficient verification is carried out on your own risk if absolutely necessary.

(9) Eye Safety

-The International Electrical Commission (IEC) published in 2006 IEC 62471

"2006 Photobiological safety of lamps and lamp systems" which includes LEDs within its scope. -When sorting single LEDs according to IEC 62471, almost all white LEDs can be classified

as belonging to either Exempt Group (no hazard) or Risk Group 1 (low risk).

However, Optical characteristics of LEDs such as radiant flux,

spectrum and light distribution are factors that affect the risk group determination of the LED,

and especially a high-power LED, that emits light containing blue wavelengths,

might have properties equivalent to those of Risk Group 2 (moderate risk).

Great care should be taken when directly viewing an LED that is driven at high current,

has multiple uses as a module or when focusing the light with optical instruments,

as these actions might greatly increase the hazard to your eyes.

-It is recommended to regard the evaluation of stand-alone LED packages as a reference and to evaluate your final product.

(10) This product is not designed for usage under the following conditions.

If the product might be used under the following conditions, you shall evaluate its effect and appropriate them. In places where the product might:

-directly and indirectly get wet due to rain and/or at place with the fear.

-be damage by seawater and/or at place with the fear

-be exposed to corrosive gas (such as Cl2, H2S, NH3, SOx, NOx and so on) and/or at place with the fear. -be exposed to dust, fluid or oil and/or at place with the fear.

Symbol	CITILED
Name	CL-L104-HC3W1-F5
CITIZEN I	ELECTRONICS CO.,LTD. JAPAN

9. Precautions with regard to product use	
(1) This document is provided for reference purposes or products are used as intended. CITIZEN ELECTRO representations with respect to the accuracy or comp in this document nor grants any license to any intell- rights of CITIZEN ELECTRONICS or any third part in this document.	NICS neither makes warranties or leteness of the information contained ectual property rights or any other
(2) All information included in this document such as p is current as of the date this document is issued. Such information, however, is subject to change with Before purchasing or using any CITIZEN ELECTRO please confirm the latest product information with a and formal specifications must be exchanged and sig	out any prior notice. NICS' products listed in this document, CITIZEN ELECTRONICS' sales office,
(3) CITIZEN ELECTRONICS has used reasonable care included in this document, but CITIZEN ELECTRONICS assumes no liability v a result of errors or omissions in the information included	whatsoever for any damages incurred as
(4) Absent a written signed agreement, except as provide sale for product, and to the maximum extent allowaht assumes no liability whatsoever, including without 1 or incidental damages or loss, including without 1 limit business interruption and loss of data, and disclaims and conditions related to sale, use of product, or infor- or conditions of merchantability, fitness for a particu- or no infringement.	ble by law, CITIZEN ELECTRONICS limitation, indirect, consequential, special, tation, loss of profits, loss of opportunities, any and all express or implied warranties rmation, including warranties
(5) Though CITIZEN ELECTRONICS works continual products can malfunction or fail. Customers are resp and for providing adequate designs and safeguards t in which a malfunction or failure of a product could of bodily injury or damage to property, including data 1 In addition, customers are also responsible for detern use of any information contained in this document su evaluating by their own but also by the entire system CITIZEN ELECTRONICS assumes no liability for cu	onsible for complying with safety standards o minimize risk and avoid situations cause loss of human life, oss or corruption. mining the appropriateness of ach as application cases not only with h.
(6) Please contact CITIZEN ELECTRONICS' sales offic the information contained in this document, or if you	
CITILED is a registered trademark of CITIZEN ELECTRONICS CO	)., LTD. Japan
	Symbol CITILED
	Name CL-L104-HC3W1-F5
	CITIZEN ELECTRONICS CO.,LTD. JAPAN